FINANCIAL RESULTS Q4 2019

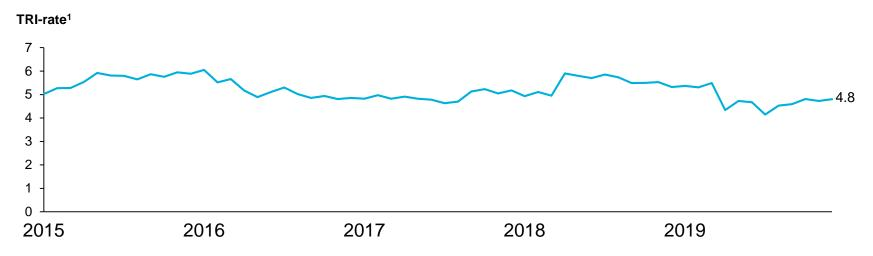
CEO Christian Rynning-Tønnesen CFO Anne Harris

13 February 2020





Health, safety and environment



- Health and safety
 - One fatal accident in January 2020
 - No serious injuries reported in the quarter
- Environment
 - No serious environmental incidents in the quarter



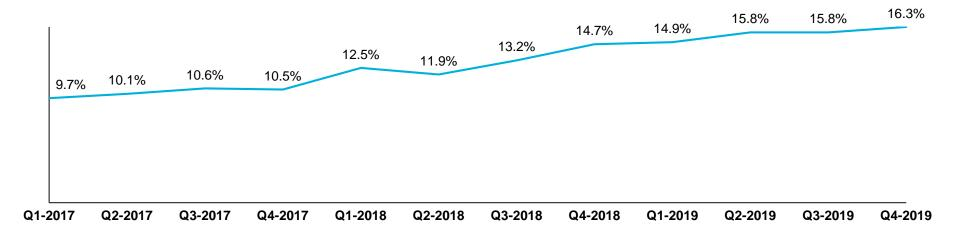
Key figures

NOK million	Q4 2019	Q4 2018	The year 2019	The year 2018
Operating profit/loss (EBIT) underlying	5 640	4 884	17 587	14 953
Net profit	3 796	1 572	11 327	13 390

- ▶ All-time high underlying EBIT in 2019
- Net profit of NOK 3.8 billion
- NOK ~ 6.5 billion in proposed dividend



Financial performance



- ▶ 12 months rolling ROACE of 16.3%
 - Average capital employed up 6% compared with year-end 2018.



Growth in PPA portfolio Revenues secured through long term industry contracts and auction



Delivering on our strategy

OPTIMISE AND EXPAND HYDROPOWER PORTFOLIO



- NOK 2 billion of annual reinvestments in Nordic hydropower and grid
- Decided to construct Los Lagos hydropower plant in Chile
- Completed the Moglice dam in Albania

RAMP UP AS WIND AND SOLAR DEVELOPER



- Two new wind farms in the Fosen project in full production
- Completing Kilathmoy wind farm and battery project
- Acquisition of 326 MW solar power portfolio in Ireland
- Acquisition of wind power projects in Chile
- Acquisition of 664 MW wind power portfolio in Brazil and successful participation in wind auction

GROW THE CUSTOMER BUSINESS



- Virtual power plant in the UK opened
- New long term power agreement with Alcoa, Borregård and Wacker Chemicals in Norway
- New PPAs in several European countries
- Acquisition of EV charging companies in Germany and Norway

DEVELOP NEW BUSINESS INITIATIVES



- Development of pilot plant for advanced biofuels in Norway
- Several venture investments
- Business development within hydrogen solutions
- Facilitating for Google data centre in Norway



Outlook



Songavatn, Norway

Unique assets

- Europe's largest reservoir capacity and flexible power plants
- Long term revenue optimisation and replacing long-term bilateral contracts

Solid competitive position

- Solid financial position
- Strong cost position in European hydropower
- Building scale in core markets

Strong organisational culture

- Solid competence base and highly motivated employees
- Commitment to act in an ethical and socially responsible manner a foundation for all activities



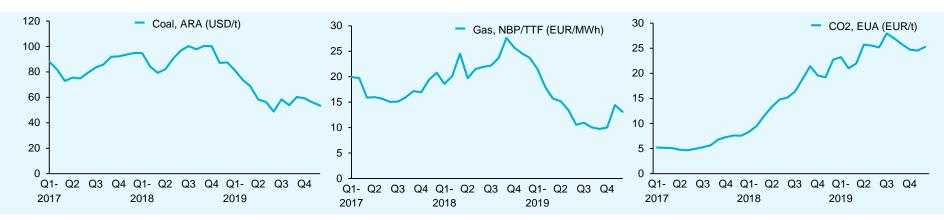
Key figures

NOK million	Q4 2019	Q4 2018	The year 2019	The year 2018
Net operating income underlying	9 484	8 108	30 161	26 925
Operating profit/loss (EBIT) underlying	5 640	4 884	17 587	14 953
Net profit	3 796	1 572	11 327	13 390

- Nordic prices measured in EUR down 19% Q-on-Q
- Overall generation up 11% Q-on-Q
- Underlying EBIT in Q4 2019 increase to NOK 5640 million

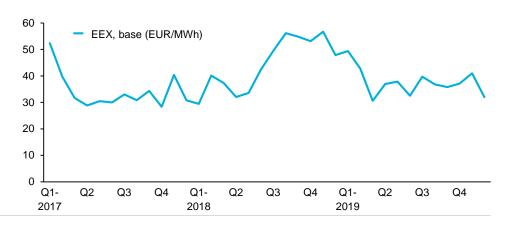


Price drivers and the German power market



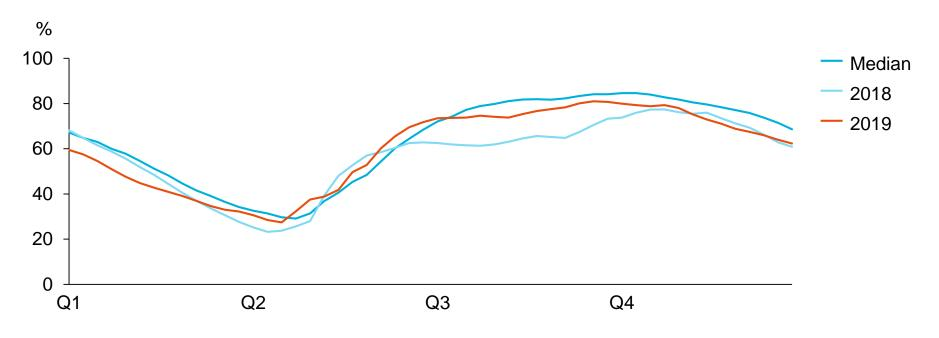
Q4 2019 vs. Q4 2018

- Coal price significantly down
- Gas price significantly down
- CO₂ price significantly up
- German power price (base) down 30%





Nordic reservoir level

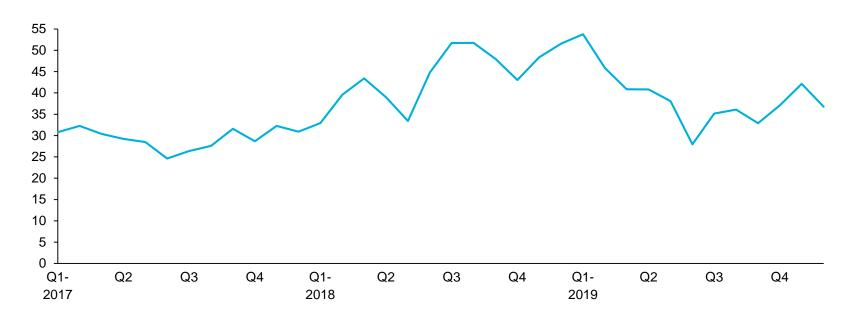


- Reservoir levels below normal throughout Q4
- Nordic reservoir level (total market) at 91% of median at the end of 2019



Nordic system price, monthly average


EUR/MWh

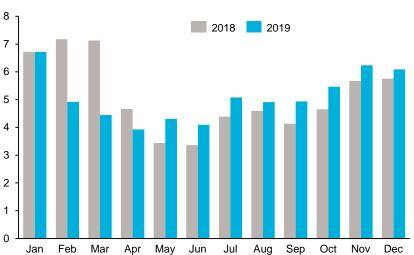


Nordic power prices 38.7 EUR/MWh, down 19% Q4 2019 vs. Q4 2018



Energy management



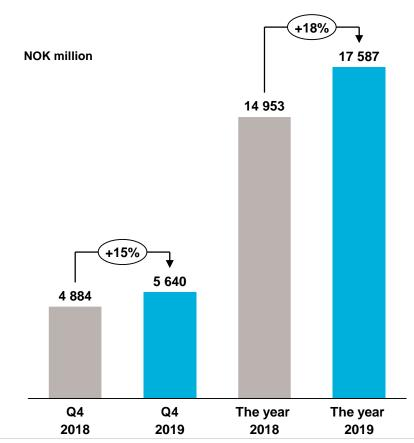


Dörverden hydropower plant, Germany

Generation volumes per technology						
	Q4			2019		
	2019	2018	Δ	2019	2018	
Hydropower	15.5	14.5	1.0	53.4	57.2	
Wind power	0.9	0.9	0.0	3.0	2.7	
Gas power	1.4	0.7	0.7	4.5	1.5	
Other	0.1	0.1	0.0	0.3	0.3	
Total	17.8	16.1	1.7	61.1	61.7	



NOK 5.6 billion in underlying EBIT



- Underlying EBIT up NOK 756 million Q-on-Q
 - Net operating income up NOK 1376 million
 - Operating expenses up NOK 620 million

- Underlying EBIT up NOK 2 635 million Y-on-Y
 - Net operating income up NOK 3236 million
 - Operating expenses up NOK 601 million



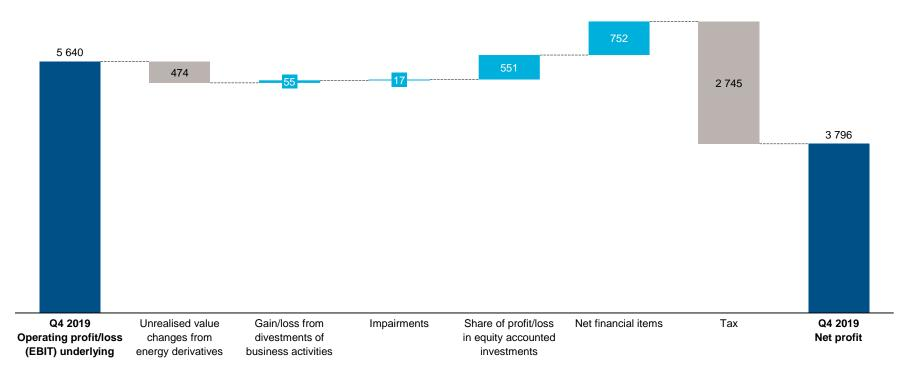
Financial items

Financial items					
	Quarter			Full year	
NOK million	2019	2018	Δ	2019	2018
Interest income	92	112	-20	440	404
Interest expenses	-145	-240	94	-669	-905
Net currency effects	156	-1 753	1 909	132	-464
Other financial items	650	-5	655	829	5 377
Net financial items	752	-1 885	2 637	733	4 412



Q4 net profit breakdown

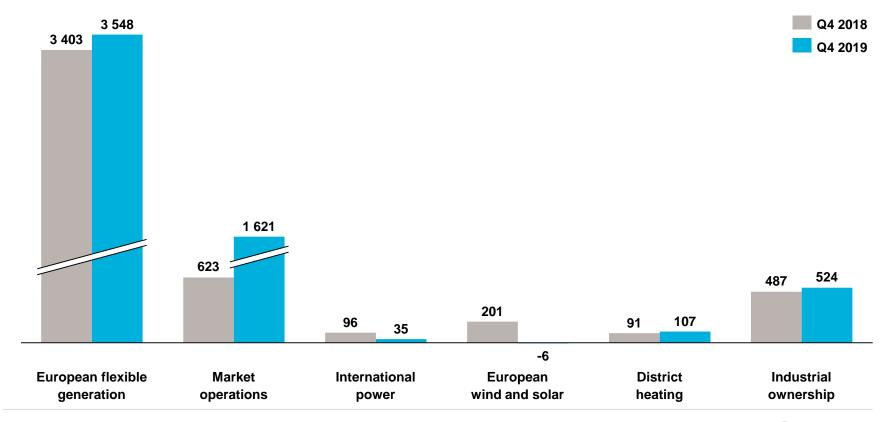
NOK million





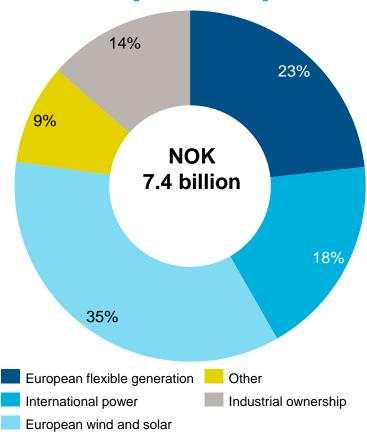
Q4 segment EBIT underlying

NOK million





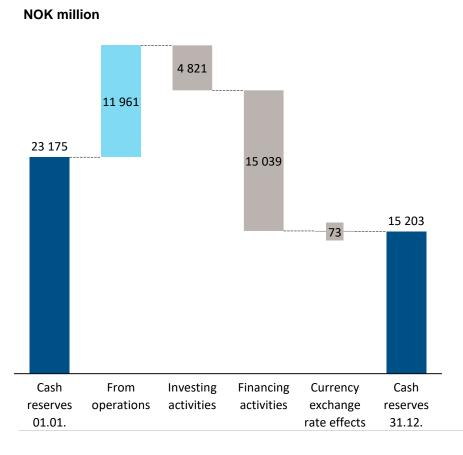
2019 capital expenditure¹



- Distribution of CAPEX in the quarter:
 - 50% new capacity investments
 - 37% maintenance/other investments
 - 13% shareholdings
- New hydropower capacity under construction in Albania and India
- Wind power at Fosen in Norway
- Maintenance primarily related to Nordic hydropower
- Shareholdings primarily related to a wind project portfolio in Brazil, EV-charging companies and companies within wind and solar



2019 Cash flow and financial position



- NOK 16 billion in net interestbearing debt (NOK 13 billion end of 2018)
- Net interest-bearing debt-equity 13.7%
- Current ratings provide a framework for our investments going forward



Summary



Smøla wind farm, Norway

- Solid underlying performance
- Robust financial position
- Solid foundation for growth phase
- Investment plan with large degree of flexibility





Investor contacts:

Debt Capital MarketsFunding manager Stephan Skaane

Phone: +47 905 13 652

E-mail: Stephan.Skaane@statkraft.com

Financial information

Vice President Bjørn Inge Nordang

Phone: +47 913 59 865

E-mail: Bjorn.Nordang@statkraft.com

Senior Financial Advisor Arild Ratikainen

Phone: +47 971 74 132

E-mail: Arild.Ratikainen@statkraft.com



www.statkraft.com